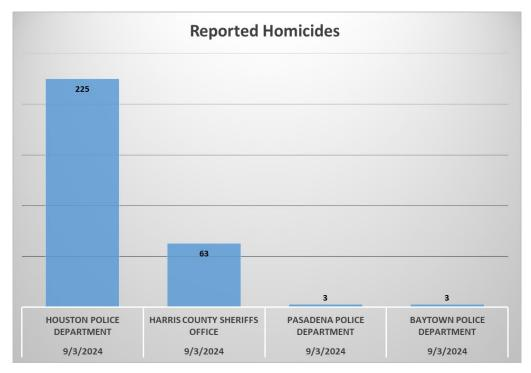
Harris County Multi- Agency Homicide Count



Weekly Report as of September 3, 2024

Date Reported	Agency	Homicides
9/3/2024	Houston Police Department	225
9/3/2024	Harris County Sheriffs Office	63
9/3/2024	Pasadena Police Department	3
9/3/2024	Baytown Police Department	3
Total		294

Note: Statistics Reported by Agency



HCIFS Statistics

Note – HCIFS Statistics Reported Bi-Weekly

	Agency	Homicides
8/26/2024	Harris County Institute of Forensic Science	324

Differences in totals may result from varying agency definitions and counting metrics of homicides, suicides, officer involved and/or justified homicides and other fatalities.

Source: Reporting Agencies Report Created 9/3/2024

HOMICIDE DIVISION



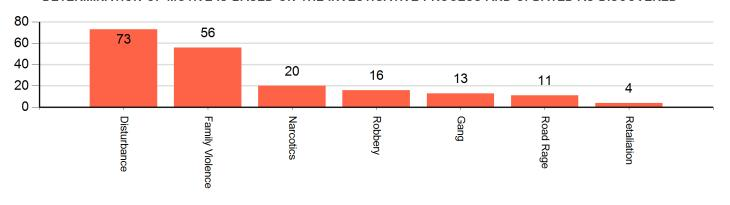
2024 YEAR TO DATE DAILY REPORT

THREE YEAR COMPARISON OF MURDER OFFENSES AND CLEARANCES						
Year	Murders	Change in Murders	Division Clearance Types	Division Clearance Rate	UCR Clearance Rate	
2022	301	-2.00%	244 (212 cleared,10 warrant, 22 grand jury)	81.00%	70.43%	
2023	242	-20.00%	215 (178 cleared,12 warrant, 25 grand jury)	89.00%	73.55%	
2024	225	-7.00%	217 (194 cleared,8 warrant, 15 grand jury)	96.00%	86.22%	

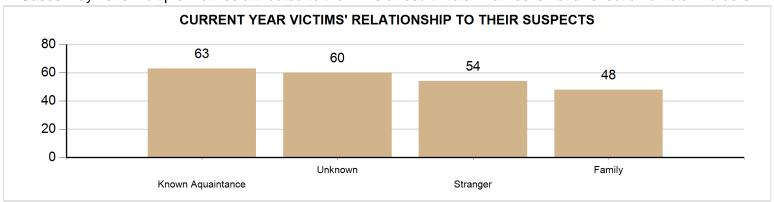
Divisional Clearance based on Arrest, Warrant, and Grand Jury totals. UCR clearance based on FBI standards for clearing cases.

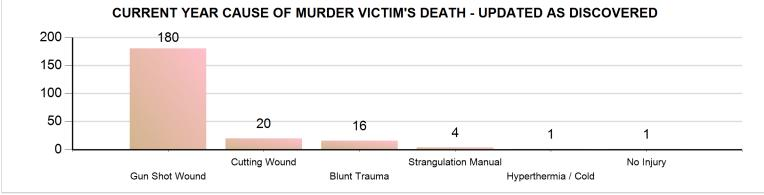
MOTIVES FOR CURRENT YEAR MURDER CASES

DETERMINATION OF MOTIVE IS BASED ON THE INVESTIGATIVE PROCESS AND UPDATED AS DISCOVERED



Cases may have multiple motives attributed to them. As a result - total motives is not a reflection of total murders.





Information is current as of 9/3/2024 7:37:37 AM

Source: Homicide Case Management System